

#### **About GAIN**

The Global Alliance for Improved Nutrition (GAIN) is a Swiss-based foundation launched at the UN in 2002 to tackle the human suffering caused by malnutrition. GAIN is driven by a vision of a world without malnutrition, in which all people, especially the most vulnerable, have access to and consume nutritious and safe food. Working with governments, businesses, and civil society, we aim to transform food systems so that they deliver more nutritious food for all people, especially the most vulnerable.

#### **About SBN**

Since 2010, the SUN Movement has inspired a new way of working collaboratively to end malnutrition, in all its forms. With the governments of 63 SUN Countries in the lead, it unites people – from civil society, the United Nations, donors, businesses, and researchers – in a collective effort to improve nutrition. Established in 2012, the SUN Business Network (SBN) is the private sector branch of the SUN Movement and aims to support businesses in growing the role they play in improving nutrition and to support SUN countries in developing national business engagement strategies. SBN is co-convened by the Global Alliance for Improved Nutrition (GAIN) and the United Nations World Food Programme (WFP).

#### **Recommended Citation**

Global Alliance for Improved Nutrition, Scaling up Nutrition Business Network. Enabling Business to Advance Nutrition Index (EBANI). 2021. Geneva, Switzerland: GAIN and SBN; 2021.

- © The Global Alliance for Improved Nutrition (GAIN)
- © The Scaling Up Nutrition Business Network (SBN)

This work is available under the Creative Commons Attribution-Non-Commercial-Share Alike 4.0 IGO licence (CC BY-NC-SA 4.0 IGO; https://creativecommons.org/licenses/by-nc-sa/4.0/). Under the terms of this licence, you may copy, redistribute and adapt the work for non-commercial purposes, provided the work is appropriately cited, as indicated below. In any use of this work, there should be no suggestion that GAIN endorses any specific organisation, products or services. The use of the GAIN logo is not permitted. If you adapt the work, then you must license your work under the same or equivalent Creative Commons license. The contribution of third parties do not necessarily represent the view or opinion of GAIN.

#### Acknowledgements

This work was commissioned by GAIN as part of the Making Markets Work to Improve the Consumption of Safe and Nutritious Foods programme, which is generously supported by Bill & Melinda Gates Foundation, Federal Ministry for Economic Cooperation and Development (Germany), International Development Research Centre (Canada), Irish Aid, Ministry of Foreign Affairs of the Netherlands and the Swiss Agency for Development and Cooperation. All photographs included in this document have been taken with consent for use in publications.

#### **EBANI**

The Enabling Business to Advance Nutrition Index (EBANI) is a tool developed by GAIN and SBN that provides insights into the nutrition and food policy landscapes in 30 countries.

Global Alliance for Improved Nutrition Rue de Varembè 7 1202 Geneva, Switzerland Phone: +41 22 749 18 50

info@gainhealth.org www.gainhealth.org





### **CONTENTS**

1.	Introduction	5
2.	Cambodia scorecard summary	6
3.	EBANI Overview	8
4.	EBANI Cambodia scorecard	14
5.	EBANI Recommendations	22
6.	Appendix: Good Practice examples	25
7.	Global Best Practices References	37

#### 1. INTRODUCTION

Poor diets and the food systems that support them are major drivers of malnutrition in all its forms, including avoidable ill health, throughout the world. But, with appropriate policy and legislative measures, food systems could be better shaped to support universal goals like zero hunger and good health and wellbeing.

In low- and middle-income countries, small and medium enterprises (SME) provide the bulk of the food that people eat, especially people who are resource-constrained<sup>1</sup>. Unfortunately, not enough of the food that is available, affordable and desirable, from SMEs and other sources, is nutritious, safe and sustainable.

Though SMEs are engaged in and contribute to nourishing the world, they face many barriers, including operating in environments that do not always reward good practices. In many cases, SMEs need more support and appropriate incentives if they are to underpin the major changes in our food systems that are needed to protect people and the planet.

The Enabling Business to Advance Nutrition Index (EBANI) is a tool created by the Global Alliance for Improved Nutrition (GAIN) and the Scaling Up Nutrition (SUN) Business Network (SBN) that provides insights into the nutrition and food policy landscapes in 30 countries where SBNs are present. Once EBANI has been launched, it will be available on the SBN website, with the expectation of future updates to the Index every 2 to 3 years.

EBANI measures the policy and legislative enablers for increasing private-sector investment in safe, nutritious food in these countries. It serves as a global and national advocacy tool that can help to provide key recommendations to governments on how they can make their policy and legislative environments more enabling for businesses to contribute to advancing positive nutrition outcomes.

This national EBANI report for Cambodia aims to provide policy-specific insights to facilitate discussions between the national, regional and local government representatives and SBN members regarding existing policies and how to align future policies or programmes to better support nutritious and safe diets. It is also a tool that other interested stakeholders, such as those in civil society, can use to identify areas for developing and targeting advocacy efforts.

Due to the extent of the areas covered by the indicators, potential initiatives will likely need to be further prioritised. Identification of priorities could consider factors such as what are the salient food systems issues in-country, which existing policies have had impact, and where are policy gaps contributing to nutrition-related challenges. To support the setting of country priorities, a set of observations and recommendations are included, identifying where possible regional or worldwide good practices to inform how the country's policies may be adapted to support an improved EBANI performance across its 22 indicators.

 $<sup>^{1}\</sup> https://www.gainhealth.org/sites/default/files/publications/documents/gain-working-paper-series-2-the-role-of-small-and-medium-sized-enterprises-in-nutritious-food-supply-chains-in-africa.pdf$ 

#### 2. CAMBODIA SCORECARD SUMMARY

The EBANI Combodia report has three main sections:

- 1. The **EBANI** Overview section: This sets out the 22 EBANI indicators with a simple explanation behind their inclusion in this index and what they mean in terms of enabling businesses to advance nutrition. A summary of the methodology is also provided.
- 2. The EBANI Combadia Scorecard: This includes an overview of the country's existing policies, measures, and scores relating to the 22 EBANI indicators examining food and nutrition standards, safety, communication and support for private-sector players, among others. This scorecard is presented as a matrix detailing each of the 22 indicators, all of which are scored as either 1 or 0. A score of 1 reflects adequate fully or partially implemented policies or achieving a certain threshold on data-related indicators (such as existing global indices). A full methodology is available to highlight the specific language within policies that drives the EBANI score.
- 3. Thirdly, conclusions and implications for policy and advocacy are presented, on the basis of the overall EBANI score. Guidance is also provided on how to use the content of EBANI for the setting of in-country priorities and convening dialogues for advocacy initiatives, alongside high-level observations and recommendations.

Further to the main sections of this report, an appendix is included covering the following support content:

Appendix: Global Good Practice Examples. This section includes insights collected during the research for the composition of the EBANI index, highlighting global examples of Good Practices for each indicator, with several examples where available. It also elaborates on what is covered by the indicators and provides a general indication of how they have been assessed.

# ASEBANIO DE F

#### 3. EBANI OVERVIEW

EBANI is a collection of 22 indicators covering seven groups, each aimed at classifying the country-based policies that promote key aspects of an *enabled* nutrition and business environment (Figure 1, below):

**EBANI Indicator Groups**Promoting:













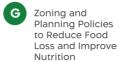


Figure 1: EBANI Indicator Groups

#### A: Promoting National Planning and Procurement

The first group, Promoting National Planning and Procurement, includes the following indicators:

- 1. Specified role for private sector in National Nutrition Plan (NNP, or equivalent if no NNP),
- 2. National non-communicable disease (NCD) policy with a focus on nutrition that has a specified role for private sector, and
- 3. Public food procurement policies (social protection, hospitals) go beyond staple foods.

The rationale for including 1 is to highlight whether the government is actively thinking about how the private sector contributes and supports the advancement of nutrition. The rationale behind 2 is to determine if the government is actively thinking about how private-sector activities relate to NCDs. Indicator 3 is included to show that whether the government is being proactive in sending signals to the private sector about promoting/adapting food baskets to ensure dietary diversity.

#### **B: Promoting Fortification and Reformulation**

The second cluster, Promoting Fortification and Reformulation, includes the following indicators:

- 4. Mandatory food fortification policies for more than one staple food,
- 5. Reformulation policies to encourage a reduction of salt or sugar in processed foods, and
- 6. Reformulation policy to encourage removal of trans fats in processed foods

The rationale for including **4**, **5**, and **6** is to show whether the government is being proactive about sending signals to the private sector about the importance of nutritious foods – those that are fortified, those that contain lower levels of ingredients deemed unhealthy in large quantities like salt and sugar, and those that contain fewer trans fats (which are associated with heart disease).

#### C: Promoting Food Safety and Food Labelling

The third cluster, Promoting Food Safety and Food Labelling, includes the following indicators:

- 7. Food safety certificates are required for sale of food in the formal sector,
- 8. Food safety certificates are required for sale of food in the informal sector,
- 9. Policies to regulate mycotoxins in food exist, and
- 10. Regulations that all pre-packaged food products must list nutritional value of ingredients exist

The rationale for including **7**, **8**, and **9** is to indicate whether the government is being proactive about sending the private sector signals about the safety of foods. The rationale for including **10** is to show government again being proactive about sending the private sector signals about the importance of nutritious foods.

#### **D: Promoting Special Provisions for Children**

The fourth cluster, Promoting Special Provisions for Children, includes the following indicators:

- 11. National laws substantially aligned with the International Code of Marketing of Breast-milk Substitutes (BMS)<sup>2</sup>,
- 12. School meals provision is explicitly guided by food-based dietary guidelines, and
- 13. Some regulation of marketing of junk food to children exists

The rationale for including 11 is to indicate whether the government is being proactive about sending the private sector signals about the promoting exclusive breastfeeding for the first 6 months of a child's life and other provisions in CODEX<sup>3</sup>. Indicator 12 shows again if the government is being proactive about sending the private sector signals about the importance of nutritious foods, particularly for school children. Indicator 13 shows if government is being proactive about sending the private sector signals about the importance of protecting children from unhealthy food environments.

 $<sup>^2</sup> https://apps.who.int/iris/bitstream/handle/10665/40382/9241541601.pdf; jsessionid=B5A533AE9ECEA4E962AC4B6E883089C6? sequence=1$ 

<sup>&</sup>lt;sup>3</sup> http://www.fao.org/fao-who-codexalimentarius/en/

#### **E: Promoting Technical and Financial Support**

The fifth cluster, Promoting Technical and Financial Support (including provisions for women and agricultural businesses), includes the following indicators:

- 14. Support to SMEs to comply with any food regulations,
- 15. Dedicated access to finance for SMEs (Ease of Doing Business 'Getting Credit' score above 50),
- 16. Policies to support women in food businesses, and
- 17. Enabling climate for agricultural businesses (Enabling the Business of Agriculture index score above 50)

The rationale for including **14** is to show the government is serious about SMEs as a source of nutritious food – given that most regulations relate to food safety or nutrition. Indicator **15** is included to show whether the government is proactive in supporting SMEs as a major source of nutritious food. The rationale for including **16** is to determine whether government is being proactive about supporting female food entrepreneurs, who face more barriers than their male counterparts in similar businesses. Indicator **17** shows whether government is supportive of agriculture in general, which is necessary but not sufficient for promoting access to nutritious foods.

#### F: Promoting Subsidies, Taxes and Duties for Improved Nutrition

The sixth cluster, *Promoting Subsidies, Taxes and Duties for Improved Nutrition*, includes the following indicators:

- 18. Subsidies or lower or no taxes on production or sale of nutritious foods,
- 19. Taxes on sugar-sweetened beverages, and
- 20. Lower or no import duties on nutritious foods

The rationale for including **18** and **19** is to show whether the government is willing to adjust fiscal policy to incentivise nutritious foods. Indicator **20** shows whether the government is willing to adjust trade policy to incentivise nutritious foods.

# **G:** Promoting Zoning and Planning Policies to Reduce Food Loss and Improve Nutrition

The seventh and final cluster, *Promoting Zoning and Planning Policies to Reduce Food Loss and Improve Nutrition*, includes the remaining two indicators:

- 21. Zoning or planning laws regulating location of fast-food outlets exist, and
- 22. Policies to reduce food loss exist

The rationale for including **21** is to determine whether the government is willing to adjust zoning policy to disincentivise unhealthy foods. Indicator **22** suggests whether the government is proactive about ways to promote reduction in loss.

Table 1, below, summarises the different indicators under each group:

Cluster	Indicators included
A Promoting National Planning and Procurement	<ol> <li>Specified role for private sector in National Nutrition Plan (or equivalent if no NNP)</li> <li>National non-communicable disease (NCD) policy with a focus on nutrition that has a specified role for private sector</li> <li>Public food procurement policies (social protection, hospitals) go beyond staple foods</li> </ol>
<b>B</b> Promoting Fortification and Reformulation	<ul> <li>4. Mandatory food fortification policies for more than one staple food</li> <li>5. Reformulation policies to encourage a reduction of salt or sugar in processed foods, and</li> <li>6. Reformulation policy to encourage removal of trans fats in processed foods.</li> </ul>
C Promoting Food Safety and Food Labelling	<ol> <li>Food safety certificates are required for sale of food in the formal sector</li> <li>Food safety certificates are required for sale of food in the informal sector</li> <li>Policies to regulate mycotoxins in food exist</li> <li>Regulations that all pre-packaged food products must list nutritional value of ingredients exist</li> </ol>
D Promoting Special Provisions for Children	<ul> <li>11. National laws substantially aligned with the International Code of Marketing of Breast-milk Substitutes (BMS)</li> <li>12. School meals provision is explicitly guided by foodbased dietary guidelines</li> <li>13. Some regulation of marketing of junk food to children exists</li> </ul>
E Promoting Technical and Financial Support: including provisions for women and agricultural businesses	<ul> <li>14. Support to SMEs to comply with any food regulations</li> <li>15. Dedicated access to finance for SMEs (Ease of Doing Business 'Getting Credit' score above 50)</li> <li>16. Policies to support women in food businesses</li> <li>17. Enabling climate for agricultural businesses (Enabling the Business of Agriculture index score above 50)</li> </ul>
F Promoting Subsidies, Taxes, and Duties for Improved Nutrition	<ul><li>18. Subsidies or lower or no taxes on production or sale of nutritious foods</li><li>19. Taxes on sugar-sweetened beverages</li><li>20. Lower or no import duties on nutritious foods</li></ul>
<b>G</b> Promoting Zoning and Planning Policies to Reduce Food Loss and Improve Nutrition	<ul><li>21. Zoning or planning laws regulating location of fast-food outlets exist</li><li>22. Policies to reduce food loss exist</li></ul>

Table 1: EBANI Indicators by Group

#### **EBANI - Methodology Overview**

The EBANI index utilises global sources to assess the existing policy landscape in each country. Once a policy is established to exist, it was analysed by the project team to verify the existence of initiatives/strategies that aligned to each relevant indicator and ensure that the relevant policies remained active and were not out of date. The research for the EBANI Index was conducted in 2020, and thus does will not consider policies enacted after that. For reference, any policy that encompassed 2020 was considered active for the purpose of considering the EBANI scoring.

Some indicators utilise data-driven thresholds for the scoring, as identified in **Section 4** within the 'Indicator Scoring' column of the EBANI scorecard. These indicators are based on existing global indices, such as the Ease of Doing Business<sup>4</sup> or the Enabling Business of Agriculture Index<sup>5</sup>.

The primary source of information leveraged by EBANI was the Nutrition Landscape Information System (NLiS)<sup>6</sup>, from the World Health Organisation. Secondary sources used by NLiS include all major aggregators of nutrition indicators that had been previously discussed with the GAIN team (i.e., Global database on the Implementation of Nutrition Action [GINA]<sup>7</sup>, Access to Nutrition Index [GAIN]<sup>8</sup>, SUN country strategies [SUN Business Network]<sup>9</sup>, and the Global Nutrition report [Multiple Stakeholders]<sup>10</sup>, among others. In the event of missing data within NLiS, further desk research was conducted to provide access and insight into key policies. Non-policy sources, including academic papers on implementation and efficiency, were avoided whenever possible to ensure that primary sources form the backbone of the index.

In the current iteration, the EBANI score will be composed of a value between 0 out of 22, on the foundation of the policy-based indicators included. These indicators are binary and based on a 'Yes/No' consideration of whether existing in-country policies address the topics/initiatives addressed in the food policy categories. In the event of a 'No' the report informs, where possible, of the latest developments concerning that particular indicator.

A complete methodology report is available to provide further detail on the inputs and calculations for the scorecard. It provides insight into the specific language within policies that support the assigned score, as well as an overview of the findings of any related research, to provide context on the approach followed. This approach allowed us to generate comprehensive information whilst ensuring consistency across countries.

<sup>&</sup>lt;sup>4</sup> Doing Business 2020 (https://www.doingbusiness.org)

<sup>&</sup>lt;sup>5</sup> Enabling Business of Agriculture Index (https://eba.worldbank.org)

<sup>&</sup>lt;sup>6</sup> Nutrition Landscape Information System (https://www.who.int/nutrition/nlis/en/)

<sup>&</sup>lt;sup>7</sup> Global database on the Implementation of Nutrition Action (https://www.who.int/nutrition/gina/en/)

<sup>&</sup>lt;sup>8</sup> Global Alliance for Improved Nutrition (https://www.gainhealth.org/)


<sup>&</sup>lt;sup>9</sup> Scaling Up Nutrition Business Network (https://scalingupnutrition.org/sun-supporters/sun-business-network/)


<sup>&</sup>lt;sup>10</sup> Global Nutrition Report (https://globalnutritionreport.org)



# 4. EBANI CAMBODIA SCORECARD

#### 4. EBANI CAMBODIA SCORECARD





Note: DRC (Central Africa) and Yemen (Middle East) have been categorised in the West Africa and South Asia regions respectively to include them in regional categories with other countries

#### **Cluster A - Promoting National Planning and Procurement**

INDICATOR 1 – Specified role for private sector in National Nutrition Plan (or equivalent if no NNP)



The Second National Strategy for Food Security and Nutrition 2019 - 2023 (Main Policy)

Other policies that support this indicator:

 Development of Recommended Dietary Allowance and Food-Based Dietary Guidelines for School-Aged Children in Cambodia 2017

INDICATOR 2 – National diet-related non-communicable disease (NCD) policy with a focus on nutrition that has a specified role for private sector



The Second National Strategy for Food Security and Nutrition 2019 - 2023 (Main Policy)

Main Policy is not NCD specific, but does encompass specific roles for private sector players in NCD related initiatives.

INDICATOR 3 – Public food procurement policies (social protection, hospitals) go beyond staple foods



No current policy is in place to address public feeding procurement initiatives, but supplementary feeding programmes could include a broader scope than schools.

#### **Cluster B - Promoting Fortification and Reformulation**

INDICATOR 4 - Mandatory food fortification policies for >=1 staple foods



Sub-Decree on the Management of Iodized Salt Exploitation 2003; Prakas Iodized Salt 2004; Joint Prakas on Iodized Salt 2004 (Main Policy)

• Despite policy for iodization for salt, no fortification of staple crops was included in the National Strategy (other fortification policy covers Soy sauce and Fish sauce)

INDICATOR 5 – Reformulation policies to encourage reduction of salt or sugar in processed foods exist



The Second National Strategy for Food Security and Nutrition 2019 - 2023 (Main Policy)

• Legislation to reduce high sugar, fat, salt in processed foods and guidelines for good marketing practices for processed foods

INDICATOR 6 - Reformulation policy on removal of trans fats in processed foods



Commitment to address trans fats mentioned in national strategy policies, but not yet implemented.

#### Cluster C - Promoting Food Safety and Food Labelling

INDICATOR 7 - Food Safety certificates required for sale of food - formal sector



#### Sub-Decree No. 002 on Food Hygiene (Main Policy)

• Food Safety Bureau (FSB) of the Department of Food and Drugs (FDD) issue certificates for the importing and exporting of food products into the country, as well as ensuring the safety of food products produced and sold in-country

#### INDICATOR 8 - Food Safety certificates required for sale of food - informal sector



#### Sub-Decree No. 002 on Food Hygiene (Main Policy)

• Despite the existence of the policy and the Food Safety Bureau (FSB) of the Department of Food and Drugs (FDD), no specific provisions for informal traders/sellers are in place

#### **INDICATOR 9 – Policy on regulating mycotoxin levels**



No policy currently in place.

# INDICATOR 10 – Regulations that all pre-packaged food products must list nutritional value of ingredients



#### Cambodian Standard CS 001-2000 Labelling of food product (Main Policy)

• Industrial Standards of Cambodia CS001-2000 on the labelling of all pre-packaged foods to be offered as to consumers

#### **Cluster D - Promoting Special Provisions for Children**

INDICATOR 11 - BMS Code partially enshrined in law



Note: Cambodia was evaluated to be 'Moderately aligned with the Code' within the BMS National Implementation of the International Code 2020 Report from IBFAN, UNICEF and the WHO. An evaluation of Substantially aligned with the Code is required for a score of 1...

Other policies that support this indicator:

• Sub-Decree on Marketing of Products for Infant and Young Child Feeding

INDICATOR 12 - School meals provision explicitly guided by food-based dietary guidelines



The Second National Strategy for Food Security and Nutrition 2019 - 2023 (Main Policy)

• Legislation includes School Feeding Programme

INDICATOR 13 – Regulation of marketing of junk food to children



The Second National Strategy for Food Security and Nutrition 2019 – 2023 (Main Policy)

• Legislation has been put in place to ban the marketing of unhealthy snacks in schools

#### **Cluster E - Promoting Technical and Financial Support**

#### INDICATOR 14 - Support to SMEs to comply with any food regulations



The Cambodia Industrial Development Plan 2015 - 2025 guides the modernization of industry, small and medium enterprise (SME) development and is strongly linked to MAFF's Department of Agro-Industry in promoting and regulating the development of the food industry in Cambodia. However, the initiatives therein are not specifically aligned to nutrition, and the National Strategy for Food Security and Nutrition does not include specific support initiatives for SMEs in nutritious food sector.

#### INDICATOR 15 - Dedicated Access to Finance for SMEs



Ease of Doing Business Getting Credit Score: 80

Other policies that support this indicator:

• Small and Medium Enterprise Development Framework (2005 – 2010)

#### INDICATOR 16 - Policies to support women in food businesses



#### The Second National Strategy for Food Security and Nutrition 2019 - 2023 (Main Policy)

• Policy includes support strategies for women in business

Other policies that support this indicator:

- Strategy for Agriculture and Water 2006 2010
- Agricultural Sector Strategic Development Plan 2006 2010

#### INDICATOR 17 - Enabling climate for agricultural businesses



Final Score: 35.95

Registering fertilizer: **66.76**Registering machinery: **31.41** 

Supplying seed: 3.70 Securing water: 20.00

Sustaining livestock: **56.67**Accessing finance: **50**Protecting plant health: **40** 

Trading food: 19.05
All scores out of 100

#### Cluster F - Promoting Subsidies, Taxes, and Duties for Improved Nutrition

INDICATOR 18 - Subsidies / lower or no taxes on production / sale of nutritious foods



The National Nutrition Strategy states that for the initiatives therein the 'approach has moved away from subsidisation to focus on providing the enabling environment'.

#### INDICATOR 19 - Taxes on Sugar-Sweetened Beverages (SSBs)



Not currently in place.

#### INDICATOR 20 - Lower or no import duties on nutritious foods



#### Custom Tariff of Cambodia 2017 (Main Policy)

• Multiple tax rates exist and range from 0 - 35% in Cambodia and follow the *Harmonised System* (HS)

Food is usually taxed at 7% and nutritious foods are not exempted

# Cluster G – Promoting Zoning and Planning Policies to Reduce Food Loss and Improve Nutrition

INDICATOR 21 – Zoning or planning laws regulating location of fast-food outlets



Not currently in place.

**INDICATOR 22 – Policies to reduce food loss** 



Strategy for Agriculture and Water 2006 – 2010 (Main Policy)

• Policy aims to increase productivity through various actions ultimately reducing harvest and postharvest loss

#### 5. EBANI RECOMMENDATIONS

This section provides an overview of the recommendations that result from this country report, with a focus on *How to use EBANI* going forward, following on a framework to facilitate the agenda for action over the coming years.

#### How to use Ebani?







A Starting Point for Discussions: This national EBANI report for aims to provide policy-specific insights to facilitate discussions between the national, regional and local government representatives and SBN members regarding existing policies and how to align future policies or programmes to better support nutritious and safe diets. These insights should be seen as the starting point for incountry and/or regional discussions.

B Focused assessment on the *Current Situation*: Due to the extent of the areas covered by the indicators, potential initiatives will likely need to be prioritised. Priority could be assigned taking into account current areas of focus in-country and the *impact of existing policies* (indicators scored as 1), as well as where *policy gaps* (indicators scored as 0) are contributing to nutrition related challenges. It is highly advisable that discussions are centred on **both** these fronts, and not just on indicators scoring 0.

C Definition of Selected Priority Areas: Building on the assessment of the current situation in country, selected priority areas can then be identified for the short and mid-term. The EBANI index is expected to be updated every 2 years, to provide further insights into the changing policy environment and an updated view on global good practices and regional trends.

#### Advocacy supported by EBANI

Following the framework above, and with the focus of the resulting priority areas, advocacy initiatives can be launched by establishing contact with the appropriate collaborator network for each initiative, as detailed in the illustrative matrix below

#### **Advocacy Initiative - EBANI Indicator priorities**

#### **Establishing a National Tax on Sugar Sweetned Beverages**

Rationale: Aligning with regional standards and targeting improvements NCD statistics

Network of Collaborators

Policy Owner: Ministry of Heath / Ministry of Commerce Supporting Framework: National Nutrition Plan & National NCD Strategy Private Sector Support: National Business Council & Chamber of Commerce To support the setting of country priorities, this section contains high-level observations and recommendations on how the existing food policies in Kenya could address challenges to advance **nutrition-related standards** and outcomes, leveraging the latest Global Nutrition Report<sup>11</sup>. Further recommendations regarding **advancing business entrepreneurship and investment into nutritious foods** are also included. These recommendations leverage *global* and *EBANI* good practice examples, that could provide guidance on how to enact additional or strengthen current policies in Kenya.

#### **Nutrition Related Observation & Recommendations**

The Global Nutrition Report considers that Kenya is currently off course or has progressed minimally to meet certain 2019 targets including *low birthweight, adult obesity, adult diabetes, and anaemia in women of reproductive age*. Overall, high level conclusions point to several varied issues that contribute to the existing nutritional landscape, and further the potential investment in nutrition by the private sector. The observations herein provide insights from several perspectives with the aim of informing discussion on the appropriateness of the existing policies, in terms of coverage and effectiveness.

The following selected EBANI indicators were <u>not contributing</u> currently to the country's score and new policies could be implemented to expand the existing nutrition focused policy coverage:

#### • Regulation on mycotoxins levels

Global Good Practice: As no regional peer provides a good practice example, a general recommendation would be to adopt standards from international bodies such as International Organization for Standardization (ISO) and CODEX Alimentarius. However, in many low-income countries, the ability to write standards has gone far beyond the ability to implement them. Importantly, food safety standards should not be developed in isolation from other concerns such as food security. It may be prudent to develop local standards considering local context including aflatoxin levels, consumption patterns, occurrence in various foods and feeds and economic factor. Source: International Livestock Research Institute

#### • Lower or no import duties on nutritious foods

EBANI Good Practice: Tanzania's National Nutritional Strategy includes initiatives to create legislation, policies and standards to prevent unethical substitutes (ensuring adequate labelling and quality of products) to enable the tax-free import registration of nutrition commodities and fortified foods. This is supported further by the Food, Drugs and Cosmetics Act of 2003 that governs food importation, restricting food importation based on compliance and standards. Source: Food, Drugs and Cosmetics Act of 2003 (Tanzania)

<sup>11</sup> Compiled using data from: UNICEF global databases Infant and Young Child Feeding, UNICEF/WHO/World Bank Group: Joint child malnutrition estimates, UNICEF/WHO Low birthweight estimates, NCD Risk Factor Collaboration, WHO Global Health Observatory

#### • Regulation of marketing of junk food to children

EBANI Good Practice: Tanzania's Food, Drugs and Cosmetics (Marketing of Foods and Designated Products for Infants and Young Children) 2013, establishes general broadcast and commercials restrictions and regulations within the context of food marketing for infants and children.

Source: Food, Drugs and Cosmetics (Marketing of Foods and Designated Products for Infants and Young Children) 2013 (Tanzania)

#### • Taxes on Sugar-Sweetened Beverages (SSBs)

EBANI Good Practice: Ethiopia's Sales Tax and Excise Taxes 2019 establishes a sales tax of 5% for food products with exceptions. As sugar is considered a luxury item, it has an excise tax of 33% (according to Reuters, this may be lowered to 20% following privatization of industry), and soft drinks have an excise tax of 30%. Source: Sales Tax and Excise Taxes 2019 (Ethiopia)

#### **Business Landscape Overview & Recommendations**

The observations and recommendations herein focus on the support that private sector stakeholders have, within the existing policy framework, to invest and conduct business in nutritious food sectors. Whilst many of the indicators within EBANI focus on nutritious standards being in place, the identification of said standards will not be sufficient to overcome a variety of challenges inherent in the current landscape, and therefore promote the advancement of nutritious diets. As such, the observations herein provide insights from the Business Landscape perspectives with the aim of informing discussion on the appropriateness of the existing policies.

#### **Private Sector Support**

Overall, Kenya showed a limited policy environment to promote, support and increase the access to finance for investment in nutrition and food sectors.

The following selected EBANI indicators were not contributing currently to the country's score and new policies could be implemented to support private sector investment:

#### • Support to SMEs to comply with any food regulations

Global Good Practice: The UK's Public Health Responsibility Deal was established to tap into the potential for businesses and other organisations to improve public health and tackle health inequalities through their influence over food, alcohol, physical activity and health in the workplace, with a key focus on nutrition. *Source:* www.informas.org and https://www.gov.uk/government/news/public-health-responsibility-deal

#### 6. APPENDIX: GOOD PRACTICE EXAMPLES

# INDICATOR 1 – Specified role for private sector in National Nutrition Plan (or equivalent if no NNP)



#### **Explanation / Notes**

Captures the existence of a specified role for the private sector in key national nutrition plans. Research examines documents that place a plan into effect, those that state national food-based dietary guidelines (intended to establish a basis for public food and nutrition, health and agricultural policies and nutrition education programmes to foster healthy eating habits and lifestyles (FAO)), and finally those that include specific support mechanisms within the policy(ies) for the promotion of horticulture.

- Norway The Food, People and the Environment policy for 2019-2023 aims to increase food security through the development of sustainable food systems, including with involvement of the private sector. (Nutrition Connect)
- European Union The European Food and Nutrition Action Plan 2015-20 outlines clear strategic goals, guiding principles, objectives, priorities and tools (INFORMAS)
- New Zealand Comprehensive database of nutrient information for different foods, continued monitoring of school food environments nationwide (INFORMAS)
- SA, Australia Mechanisms to incorporate population health considerations into policy development processes across the South Australian government (INFORMAS)
- **UK** Launched an independent review commissioned by government to set out a vision and a plan for a better food system (National Food Strategy)
- **Brazil** The Food Acquisition Program has been encouraging the diversification of crop production as a means to address emerging issues associated with this modernization, such as environmental degradation and overnutrition (NOURISHING)
- Micronesia Community food projects are in place to promote the domestic cultivation of fruit and vegetables in place of imported food products (NOURISHING)

# INDICATOR 2 – National diet-related non-communicable disease (NCD) policy with a focus on nutrition that has a specified role for private sector



#### **Explanation / Notes**

This indicator assesses whether or not there is a specified role for the private sector in combatting NCDs. The focus is on type two Diabetes and Overweight and obesity as key

#### **Illustrative Good practice Examples**

- **USA** The National Institutes for Health (NIH) provides dedicated funding for research that evaluates new policies/programs expected to influence obesity related behaviours (M&E Focus: INFORMAS)
- New Zealand Approximately 11% of the Health Research Council's total budget of \$70M spent on population nutrition and/or prevention of obesity and NCDs (INFORMAS)
- Australia Previous National Partnership agreement on Preventive Health (now
- defunct) provided State and Territory level support for initiatives aimed at obesity and NCD prevention (INFORMAS)
- Mexico The National Strategy for Prevention and Control of Overweight, Obesity and Diabetes outlines quality seal and advertising standards for children under 12, placing explicit responsibility on private sector stakeholders (Pan American Health Organisation)

# INDICATOR 3 – Public food procurement policies (social protection, hospitals) go beyond staple foods



#### **Explanation / Notes**

Captures the existence of specific guidelines for the procurement of food by public institutions under appropriate dietary guidelines. Furthermore, the indicator highlights the standard-setting and demand-generation benefits that can be achieved through the existence of improved procurement of food by public entities. Private sector investment into nutritious foods may be spurred by the anticipated demand from public sector entities.

- New York City, USA Mandatory nutritional standards for all food purchased/sold by city agencies (hospitals, prisons, aged care, health facilities) (INFORMAS)
- Japan Mandatory oversight and monitoring by dietitian/nutritionist (incl. menu development) for all government facilities providing >250 meals/day (INFORMAS)

#### INDICATOR 4 - Mandatory food fortification policies for >=1 staple foods



#### **Explanation / Notes**

Highlights the current state of fortification obligations, on at least 1 staple food, given the effectiveness that fortified staples can have on the nutritional quality of a diet and consequently population health.

#### **Illustrative Good practice Examples**

- **US** As of 2019, the only country in the world where over 75% of industrially milled rice is fortified (Food Fortification Initiative)
- Mexico 100% of industrially milled Maize is fortified (Food Fortification Initiative)
- South Africa over 75% of industrially milled wheat flour is fortified (Food Fortification Initiative)

# INDICATOR 5 – Reformulation policies to encourage reduction of salt or sugar in processed foods exist



#### **Explanation / Notes**

Focuses on policy-driven mechanisms to contain the prevalence of fat, salt and sugar in diets, in line with WHO recommendations. These policies influence businesses to reformulate existing products or to develop new food offerings that are healthier.

- **UK** Public Health England (PHE) published technical guidelines setting out the approaches the food industry can take to reduce the amount of sugar children consume through the everyday foods that contribute the most to intakes (Public Health England, 30 March 2017) A combination of awareness campaigns, agreed target settings, voluntary reformulation from industry and population monitoring of salt consumption have led to a 1.4g per day reduction in population salt intake between 2001 and 2011 (US National Library of Medicine National Institutes of Health)
- **US** Determination that there is no longer a consensus among qualified experts that partially hydrogenated oils (PHOs), which are the primary dietary source of industrially produced *trans* fatty acids (IP-TFA) are generally recognized as safe for any use in human food (U.S. Food and Drug Administration. Final determination regarding partially hydrogenated oils. Federal Register 2015)
- Singapore The Healthier Ingredient Development Scheme encourages manufacturers to innovate and develop a wider variety of healthier ingredients suited to local taste and to promote the uptake of healthier ingredients, focusing on oil and grain staples. Up to 80% of qualifying projects will be funded by the scheme, while the scheme participant co-pays the remaining 20% (NOURISHING)

#### INDICATOR 6 - Reformulation policy on removal of trans fats in processed foods



#### **Explanation / Notes**

Focuses on the current control over the quantity of trans-fats in food products, particularly artificial variants (industrial trans fats or partially hydrogenated fats) known to be harmful to human health.

#### **Illustrative Good practice Examples**

- New York City, USA Mayor (Michael Bloomberg) showed strong political leadership in introducing landmark food policies, including restrictions on trans-fat and portion size restrictions on sugary drinks (INFORMAS)
- Thailand The country became the first ASEAN nation to ban trans fats in 2019, receiving praise from the WHO (Food Navigator Asia)

#### INDICATOR 7 - Food Safety certificates required for sale of food - formal sector



#### **Explanation / Notes**

Critical to ensuring that the standards set by policies in other indicators are not only established, but also monitored over time, through the use and management of Food Safety Certificates, throughout the *formal sector* 

#### **Illustrative Good practice Examples**

• Finland Ranked 1<sup>st</sup> in Quality and Safety in the Global Food Security Index. Coordination between the Ministry of Agriculture and Forestry, which controls policy and the Finnish Food Safety Authority - EVIRA – which controls import regulations, is seen as key for the successful quality and safety outcomes (Ministry of Agriculture and Forestry, EVIRA)

#### INDICATOR 8 - Food Safety certificates required for sale of food - informal sector



#### **Explanation / Notes**

Critical to ensuring that the standards set by policies in other indicators are not only established, but also monitored over time, through the use and management of Food Safety Certificates, throughout the *informal sector* 

#### **Illustrative Good practice Examples**

• India The Food Safety and Standards Authority of India (FSSAI) piloted the Clean Street Food Hub Initiative (CSFHI), seeking to promote food safety and hygiene at popular street food locations across India (GAIN)

#### INDICATOR 9 - Policy on regulating mycotoxin levels



#### **Explanation / Notes**

Focuses on controlling the existing food producers and processors standards in ensuring that mycotoxins (toxic secondary metabolite produced by fungi) do not contaminate their products.

#### **Illustrative Good practice Examples**

Worldwide A general trend is to adopt standards from international bodies such as International
Organization for Standardization (ISO) and CODEX Alimentarius. However, in many developing
countries, the ability to write standards has gone far beyond the ability to implement them.
Importantly, food safety standards should not be developed in isolation from other concerns such
as food security. It may be prudent to develop local standards considering local context including
aflatoxin levels, consumption patterns, occurrence in various foods and feeds and economic
factors (International Livestock Research Institute)

# INDICATOR 10 – Regulations that all pre-packaged food products must list nutritional value of ingredients



#### **Explanation / Notes**

Captures the existence and extent of labelling standards, with a focus on listing nutritional values to validate the dietary guidelines included in the national nutrition strategy

- South Korea: All fast-food outlets required to display detailed nutrition information (incl. energy, total sugars, protein, saturated fat and sodium) on menus (INFORMAS)
- U.S. Food and Drug Administration mandated food package nutrition and fact panels ('Changes to the Nutrition Facts Label, 2016')
- Chile Front-of package (FoP) nutrition labels (Reyes, M., Garmendia, M.L., Olivares, S. et al. Development of the Chilean front-of-package food warning label. BMC Public Health 19, 906 (2019))

#### INDICATOR 11 - BMS Code partially enshrined in law



#### **Explanation / Notes**

An indicator specifying that the regulation of breast milk substitutes and follow-on milks is enshrined in law. This is important given the critical impact on nutrition that such products can have for breast-feeding age infants

#### **Illustrative Good practice Examples**

 Various IBFAN – International Baby Food Action Network: Extensive reports on violation of the norms, across countries and practices (production and marketing) – Source of 'bad' practices.
 Currently, 72 countries have adapted most or all of the International BMS Code into law, making the identification of a good practice challenging

# INDICATOR 12 – School meals provision explicitly guided by food-based dietary guidelines



#### **Explanation / Notes**

Captures the existence of specific guidelines for the procurement of food with enhanced nutritious value from school meals provided in country. It highlights the importance of school children as a target audience, since the long-term benefits and potential downfalls of a poor diet at school-age is likely to have a profound effect on future diets and nutrition outcomes.

- UK Mandatory nutritional standards for all food served in schools -restrictions on high fat/sugar/salt/processed foods (INFORMAS)
- New Zealand Comprehensive database of nutrient information for different foods, continued monitoring of school food environments nationwide (INFORMAS)
- Brazil Resolution No 38 (16 July 2009) promulgated by the Brazilian Ministry of Education sets food- and nutrition-based standards for the food available in the national school meal programme. It prohibits drinks of low nutritional value (eg soda), canned meats, confectionary, and processed food with a sodium and/or saturated fat content higher than a specified threshold (NOURISHING)

#### INDICATOR 13 - Regulation of marketing of junk food to children



#### **Explanation / Notes**

Covers a broad range of potential policies restricting marketing to children (up to age 18), with a focus on junk food and/or other unhealthy local foods

#### **Illustrative Good practice Examples**

- Quebec, Canada Ban on all commercial advertising directed to children (under 13 years) through any medium (INFORMAS)
- Spain Legislation requires that kindergartens and schools are free from all advertising (INFORMAS)
- Chile in 2016, the Law of Food Labelling and Advertising banned the marketing of unhealthy foods to children, prohibiting their sale in and around schools, and stamping a large black 'stop' sign on the packaging of food with high levels of sugar, salt, fat or calories (World Economic Forum)

#### INDICATOR 14 - Support to SMEs to comply with any food regulations



#### **Explanation / Notes**

Evaluates the existence of support mechanisms for private sector companies (SME focus, given their greater need for support versus larger players) to address and comply with all marketing and/or labelling standards. Furthermore, any ties to strengthening the support for private sector – education partnerships (that address nutrition in school feeding), can also be highlighted here

#### **Illustrative Good practice Examples**

• **UK** Strategies for Encouraging Healthier 'Out of Home' Food Provision, a toolkit for local councils working with small food businesses (Public Health England)

#### INDICATOR 15 - Dedicated Access to Finance for SMEs



#### **Explanation / Notes**

A macro indicator that addresses one of the primary risks for private sector players – access to finance. This indicator is particularly important for unlocking private sector investment as without access to finance many projects that may otherwise be feasible would not be initiated or scaled. The indicator uses the World Bank's Easy od Doing Business Index, specifically the 'Getting Credit' score

#### **Illustrative Good practice Examples**

- Azerbaijan Ranked 1 in the 2020 Doing Business 'Getting Credit' category (World Bank)
- **Singapore** Government partnership ('Healthier Hawker' program) with selected food vendors to improve healthiness of take-away food (Health HUB)

#### INDICATOR 16 - Policies to support women in food businesses



#### **Explanation / Notes**

This indicator is focused on assessing the support mechanisms in place for business run by women. Whilst such initiatives can overlap in their effectiveness with other socio-economic and business environment policies, in recent years such policies have emerged as stand-alone endeavours that can provide substantial support and/or technical assistance that would encourage investment in food sectors

#### **Illustrative Good practice Examples**

• India The Trade-Related Entrepreneurship Assistance and Development (TREAD) Scheme for Women is a subsidy in India provided by the Ministry of Micro, Small & Medium Enterprises. The government provides a subsidy of up to 30% of the total project cost as appraised by lending institutions which would finance the remaining 70% as loan Assistance to applicant women (IFC)

#### INDICATOR 17 - Enabling climate for agricultural businesses



#### **Explanation / Notes**

This indicator assesses each country's landscape and support structure for the advancement of agricultural production. EBANI score is attributed to meeting a threshold of 50 on the index

#### **Illustrative Good practice Examples**

• France Ranked 1 in the Enabling business of agriculture index (World Bank)

# INDICATOR 18 – Subsidies / lower or no taxes on production / sale of nutritious foods



#### **Explanation / Notes**

Highlights existing financial or fiscal support programs for consumers/producers/processors of nutritious foods in country. Such subsidies may be justified on various public goods grounds. They may also catalyse private investment into nutritious foods.

#### **Illustrative Good practice Examples**

• **US** Subsidies for fruits and vegetables in national food assistance programmes, USDA Healthy Incentives Pilot, 2016 (Supplemental Nutrition Assistance Program)

#### INDICATOR 19 – Taxes on Sugar-Sweetened Beverages (SSBs)



#### **Explanation / Notes**

Focus includes policies that provide fiscal disincentives for producers that are providing products detrimental to nutrition owing to the addition of sugars in beverages

- New York City, USA Mayor (Michael Bloomberg) showed strong political leadership in introducing landmark food policies, including restrictions on trans-fat and portion size restrictions on sugary-drinks (INFORMAS)
- Mexico an eight percent tax on high-calorie foods in an effort to deal with increasing rates of
  obesity and diabetes. According to the law, nonessential foods include chips, salty snacks, and
  frozen desserts. The government also implemented a 10 percent tax on sugar-sweetened drinks
  (National Institute of Public Health of Mexico)

#### INDICATOR 20 - Lower or no import duties on nutritious foods



#### **Explanation / Notes**

Aims to highlight existence of fiscal benefits for producers or retailers of nutritious food due to the benefit to the population. These benefits may include imported goods, despite the increased competition it may pose to local producers

#### **Illustrative Good practice Examples**

• EU – SADC Agreement struck between the two trading blocks that's sees a lift of duties on good imported/exported between the member countries: 'countries that are part of the Southern African Customs Union (Botswana, Lesotho, Namibia, South Africa and Eswatini) remove customs duties on around 86% of imports from the EU. Mozambique removes customs duties on 74% of imports from the EU'. This includes a number of nutritious products, though is not anchored on any specific product (European Commission)

# INDICATOR 21 – Zoning or planning laws regulating location of fast-food outlets



#### **Explanation / Notes**

Captures zoning related policies specifying areas where non-healthy food can be sold. Examples can include urban zoning to establish minimum distance for certain junk food retail outlets to schools and/or hospitals

- South Korea 'Green Food Zones' around schools (200 metre radius) in which sales of 'unhealthy' foods are prohibited (INFORMAS)
- **USA** Provision of grants for states to provide financial/other types of assistance to attract healthier retail outlets to underserved areas

#### INDICATOR 22 - Policies to reduce food loss



#### **Explanation / Notes**

Captures any existing policies that aim to reduce food loss in the country's supply chain. These policies improved affordability and availability of nutritious foods.

#### **Illustrative Good practice Examples**

• India Development of Agri-Logistics Hub in Various Regions of Karnataka, following the concept of Agri-Logistics cum Terminal Market Centre, a strategically located multi-modal logistics platform, allowing efficient hinterland operations by incorporating truck-stop facilities, container cranes and gantries, terminal stacking, and other value-added services. It enables supply chain/logistics to function much efficiently by removing the cargo bottlenecks in the transit related activities, and reduces overall food loss

#### 7. GLOBAL BEST PRACTICES REFERENCES

#### AGRI LOGISTICS HUBS (INDIA):

 Infrastructure Development Corporation Limited (2009). Development of Agri-Logistics Hub In Various Regions of Karnataka. Pre-feasibility Report, available from: <a href="https://idd.karnataka.gov.in/storage/pdf-files/11.Prefea">https://idd.karnataka.gov.in/storage/pdf-files/11.Prefea</a> ALHB.pdf

#### **CLEAN STREET FOOD HUB INITIATIVES:**

 Leda E Nemer, Ishank Gorla, Kathrin M. Demmler, Sharelle Polack (2020). GAIN Working Paper Series 3 - India's clean street food hubs. Programme and project documents, available from: https://doi.org/10.36072/wp.3

#### CHILE FoP FOOD LABEL:

 Reyes, M., Garmendia, M.L., Olivares, S. et al. (2019). Development of the Chilean front-of-package food warning label. BMC Public Health 19, 906, available from: https://doi.org/10.1186/s12889-019-7118-1

#### FOOD FORTIFICATION INITIATIVE:

 Food Fortification Initiative (2021). Mandatory Cereal Grain Fortification Legislation. Online Report, available from: <a href="https://www.ffinetwork.org/globalprogress">https://www.ffinetwork.org/globalprogress</a>

#### **FOOD NAVIGATOR ASIA:**

Pearly Neo (2019). Thailand's artificial trans fats ban implementation well-received by PepsiCo and food industry. Online Article, available from:
 https://www.foodnavigator-asia.com/Article/2019/01/22/Thailand-s-artificial-trans-fats-ban-implementation-well-received-by-PepsiCo-and-food-industry

#### **GLOBAL FOOD SECURITY INDEX:**

• The Economist Intelligence Unit (2020). Global Food Security Index, available from: <a href="https://foodsecurityindex.eiu.com">https://foodsecurityindex.eiu.com</a>

#### **HEALTH HUB:**

 Health Hub (2020). Healthy Singapore Hawker Food. Online Article, available from: <a href="https://www.healthhub.sg/live-healthy/24/healthyhawkerfood">https://www.healthhub.sg/live-healthy/24/healthyhawkerfood</a>

#### **IBFAN:**

 WHO, UNICEF and IBFAN Teams, including Child Health and Development, Maternal, Newborn, Child and Adolescent Health, and Ageing, Newborn Health, Nutrition and Food Safety (2020).
 Marketing of breast milk substitutes: national implementation of the international code. Online Report, available from: <a href="https://www.who.int/publications/i/item/9789240006010">https://www.who.int/publications/i/item/9789240006010</a>

#### IFC TREAD INDIA:

World Bank Group & Intellecap (2018). Financing India's MSMEs. Report, available from:
 https://www.ifc.org/wps/wcm/connect/dcf9d09d-68ad-4e54-b9b7 614c143735fb/Financing+India's+MSMEs+ +Estimation+of+Debt+Requirement+of+MSMEs+in+India.pdf?MOD=AJPERES&CVID=my3Cmzl

#### **INFORMAS:**

• INFORMAS, Deakin University, The Australian Prevention Partnership Centre (2019). Policies for tackling obesity and creating healthier food environments - Australian Progress Update. Online Report, available from: <a href="https://www.foodpolicyindex.org.au">https://www.foodpolicyindex.org.au</a>

#### INTERNATIONAL LIVESTOCK RESEARCH INSTITUTE:

 Lindahl, J. and Grace, D. 2018. Mycotoxins in livestock systems in developing countries. Presented at the World Mycotoxin Forum, Belfast, Northern Ireland, 14–16 October 2018. Presentation available from: <a href="https://hdl.handle.net/10568/97823">https://hdl.handle.net/10568/97823</a>

#### NATIONAL FOOD STRATEGY (UK):

 Henry Dimbleby, National Food Strategy (2021). Policies available from: https://www.nationalfoodstrategy.org

#### **NOURISHING:**

- World Cancer Research Fund (2020). Nourishing Policy Database. Online Access available from: <a href="https://policydatabase.wcrf.org/level-one?page=nourishing-level-one">https://policydatabase.wcrf.org/level-one?page=nourishing-level-one</a>
   Named Examples:
- Brazil "H Harness supply chain and actions across sectors to ensure coherence with health".
   The Food Acquisition Programme (Brazil, 2009). Ley 11.947/2009 Regulamento de Programa
   Nacional de Alimentação Escolar
- Micronesia "H Harness supply chain and actions across sectors to ensure coherence with health". Community food projects in place to promote the domestic cultivation of fruit and vegetables in place of imported food products
- Singapore "H Harness supply chain and actions across sectors to ensure coherence with health". The Healthier Ingredient Development Scheme (2017)
- Brazil "O Offer healthy food and set standards in public institutions and other specific settings". Nutrition–based standards for the National School Meal Programme. Resolution No 38 (16 July 2009) promulgated by the Brazilian Ministry of Education (Law 11.947/2009 Regulamento del Programa Nacional de Alimentação Escolar).

#### **NUTRITION CONNECT:**

 Norwegein Government (Minister of Climate and Environment Ola Elvestuen, Minister of Foreign Affairs Ine Eriksen Søreide, Minister of International Development Dag-Inge Ulstein and Minister of Agriculture and Food Olaug Bollestad. 2019). Food, People and the Environment: Norway's new action plan for sustainable food systems. Original announcement available from: https://www.regieringen.no/en/aktuelt/combat\_hunger/id2661244/. Summary Online Article by Dan Banik, available from: https://www.sum.uio.no/english/sdg/blog/dan-banik/sustainable-foodsystems-for-achieving-sdg2.html

#### PAN AMERICAN HEALTH ORGANISATION:

• Pan American Health Organization (2011). Recommendations from a Pan American Health Organization Expert Consultation on the Marketing of Food and Non-Alcoholic Beverages to Children in the Americas. Report available from: https://www.paho.org/hq/dmdocuments/2012/Experts-Food-Marketing-to-Children-(ENG).pdf

#### **PUBLICH HEALTH UK:**

- Castle and Chadborn (2017). Using behaviour change strategies in catering outlets. Online Article, available from: https://publichealthmatters.blog.gov.uk/2017/03/31/health-matters-usingbehaviour-change-strategies-in-catering-outlets/
- PHE's diet and obesity team, in partnership with Chartered Institute of Environmental Health, London Metropolitan University, Children's Food Trust and Local Government Association (2017). Strategies for Encouraging Healthier 'Out of Home' Food Provision: A toolkit for local councils working with small food businesses. Public Health England and the Local Government Association. Report available from:
  - https://assets.publishing.service.gov.uk/government/uploads/system/uploads/attachment\_data/fil e/832910/Encouraging healthier out of home food provision toolkit for local councils.pdf

#### SUPPLEMENTAL NUTRITION ASSISTANCE PROGRAM (USA):

• US Department of Agriculture (2021). Food and Nutrition Service. Program available from: https://www.fns.usda.gov/snap/supplemental-nutrition-assistance-program

#### TAX ON HIGH CALORIE FOOD (MEXICO):

• Batis, Rivera, Popkin, and Smith Taillie (2016). First-Year Evaluation of Mexico's Tax on Nonessential Energy-Dense Foods: An Observational Study. US National Library of Medicine National Institutes of Health. Report available from:

https://www.ncbi.nlm.nih.gov/pmc/articles/PMC4933356/

#### US FOOD AND DRUG ADMINISTRATION:

- US Food and Drug Administration (2021). Changes to the Nutrition Facts Label. Policy available from: <a href="https://www.fda.gov/food/food-labeling-nutrition/changes-nutrition-facts-label">https://www.fda.gov/food/food-labeling-nutrition/changes-nutrition-facts-label</a>
- US Food and Drug Administration (2015). Final Determination Regarding Partially Hydrogenated
  Oils. Policy available from: <a href="https://www.federalregister.gov/documents/2015/06/17/2015-14883/final-determination-regarding-partially-hydrogenated-oils">https://www.federalregister.gov/documents/2015/06/17/2015-14883/final-determination-regarding-partially-hydrogenated-oils</a>

#### US NATIONAL LIBRARY OF MEDICINE NATIONAL INSTITUTES OF HEALTH:

He, F., Brinsden, H. & MacGregor, G (2014). Salt reduction in the United Kingdom: a successful experiment in public health. Report available from:
 https://doi.org/10.1038/jhh.2013.105 or https://pubmed.ncbi.nlm.nih.gov/24172290/

#### **WORLD BANK:**

- Doing Business (2020). Reports available from: <a href="https://www.doingbusiness.org">https://www.doingbusiness.org</a>
- Enabling Business of Agriculture (2020). Report available from: https://eba.worldbank.org/en/eba

#### WORLD ECONOMIC FORUM:

Broom (2020). Chile is tackling obesity by changing the way people think about food. Online
 Article, available from: <a href="https://www.weforum.org/agenda/2020/01/chile-obesity-regulations-food-labelling-advertising/">https://www.weforum.org/agenda/2020/01/chile-obesity-regulations-food-labelling-advertising/</a>